Fortis College, Cuyahoga Falls, OH

Student's Right-to-Know Disclosure Completion Rates

The Student Right-to-Know Act requires an institution that participates in any student financial assistance program under Title IV of the Higher Education Act of 1965 (as amended) to disclose information about graduation rates to current and prospective students.

The National Center for Education Statistics, through the Integrated Post-Secondary Education Data System (IPEDS), developed the graduation rate component to help institutions satisfy the requirements of the Student Right-to-Know legislation. This graduation rate component includes the cohort of full-time, first-time degree/certificate-seeking undergraduate students and tracks their completion status at 150% of the normal time to complete all the requirements of their program of study. The required cohort has been defined through IPEDS. The 2020 cohort is required to be disclosed for the 2024-2025 federal student aid award year.

The **2020 Cohort Completion Rate** for first-time students in full-time programs at Fortis College – Cuyahoga Falls is **43%**. This rate is based on the 122 students who started their program between September 1, 2020 and August 31, 2021. Of the 122 students who started their program, 52 students completed their program of study within 150% of normal completion time. Please refer to the institution's catalog for the normal completion time of each program. The above data excludes 18 students whose last date of attendance was less than 30 days after the first class day of their program that was greater than one academic year in length and students whose last date of attendance was less than 15 days after the first class day of their program that was less than or equal to one academic year in length.

The combined 2020 Cohort Completion Rate for first-time students in full-time programs at the campuses attached to the Office of Post-Secondary Education Identification (OPEID) number 009412 is 40%. The OPEID number is comprised of Fortis College – Cuyahoga Falls (includes Akron building), Fortis Institute – Cookeville, and Fortis College – Salt Lake City. This rate is based on students who started their program between September 1, 2020 and August 31, 2021. Of the 316 students who started their program, 126 students completed their program of study within 150% of normal completion time. Please refer to the institution's catalog for the normal completion time of each program. The above data excludes 31 students whose last date of attendance was less than 30 days after the first class day of their program that was greater than one academic year in length and students whose last date of attendance was less than 15 days after the first class day of their program that was less than or equal to one academic year in length.

Also see the attached disaggregated rates, in chart format, for Fortis College – Cuyahoga Falls in accordance with the Higher Education Opportunity Act of 2008.

NOTES:

- 1) The completion rates displayed above are based on first-time full-time students. As a result, these rates may not be representative of the entire student population.
- A first-time student is defined as a student who has not previously attended a post-secondary institution. Students who did not identify their first-time status were assumed first-time students per guidance provided by IPEDS. As a result, it is possible the data above may also include non-first-time students.
- 3) Full-time programs were determined using the full-time definition as defined by the Financial Aid Office.
- We have elected not to report transfer-out rates because our school's mission does not include providing substantial preparation for students to enroll in another eligible institution without completing or graduating from our programs.
- 5) The required disclosure date for Completion Rates: The 2020 cohort is required to be disclosed by 7/1/24.
- 6) Additional information on completion rates is available from the Admission's Office.

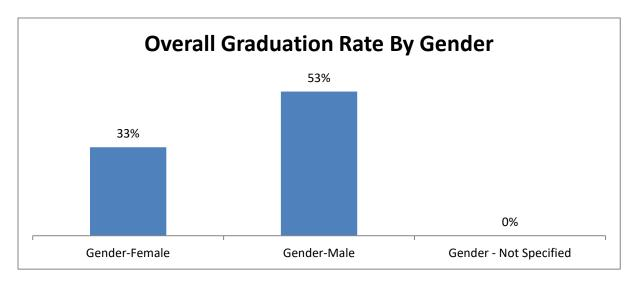
Effective Date: May 9, 2024

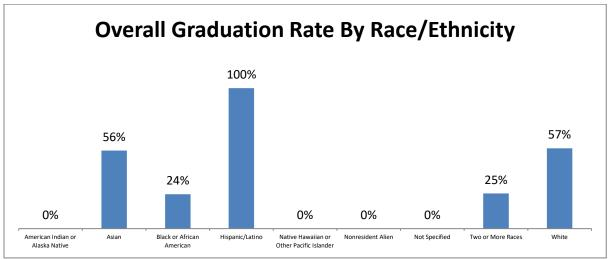
Fortis College, Cuyahoga Falls, OH Disaggregated Graduation Rates

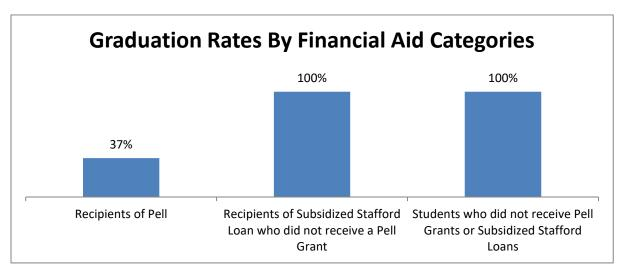
Category	Total Enrolled in Cohort	Completion within 150% Time Frame	Completion % for Certificate/Degree Seeking Students
Gender			
Female	64	21	32.8%
Male	58	31	53.4%
Gender Not Specified	0	0	0.0%
Ethnicity/Race			
American Indian or Alaska Native	1	0	0.0%
Asian	9	5	55.6%
Black or African American	49	12	24.5%
Hispanic/Latino	2	2	100.0%
Native Hawaiian or Other Pacific Islander	0	0	0.0%
Nonresident Alien	0	0	0.0%
Not Specified	1	0	0.0%
Two or More Races	4	1	25.0%
White	56	32	57.1%
Pell Grant/Subsidized Loan Recipient			
Recipients Pell Grant	111	41	36.9%
Recipients of Subsidized Stafford Loan who did			
not receive a Pell Grant	5	5	100.0%
Students who did not receive Pell Grants or			
Subsidized Stafford Loans	6	6	100.0%
GRAND TOTAL OF COHORT	122	52	42.6%

Effective Date: May 9, 2024

Fortis College, Cuyahoga Falls, OH Disaggregated Graduation Rates







Effective Date: May 9, 2024